

Do Good Hospitals Close?

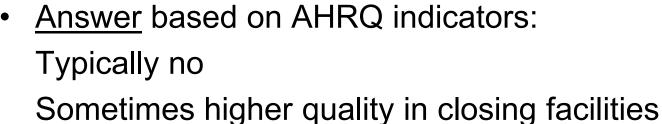
Derek DeLia, Ph.D.
Associate Research Professor
Jose Nova, M.S.
Research Project Analyst

Rutgers Center for State Health Policy

Academy Health Annual Research Meeting Boston, MA Sunday June 27, 2010

*** TAKE AWAY MESSAGE ***


- Issue: Hospitals expand or close for various reasons
- Theory: Low quality hospitals close (High quality firms survive & expand)
- Question: Is this true?





Prior research on hospital closures

- Characteristics of closing hospitals
 - Financially weak
 - Trouble competing
- Characteristics of neighborhoods (e.g., in poor/minority)
- Geographic access after closures
 - Other hospitals nearby
 - Ambulance diversion
 - Mortality effects



New contribution


 No studies have directly compared the quality of care in closing vs. non-closing hospitals.

KEY QUESTION:
 Do good hospitals close?



Conceptual framework

- Efficient markets
 - Good firms drive bad firms out of business
 - May not apply to hospitals
- Determinants of hospital survival
 - Bargaining power
 - Reimbursement maximization
- Serving community ≠ financial success
- History of hospital bailouts
 - No relationship to quality



Research methods

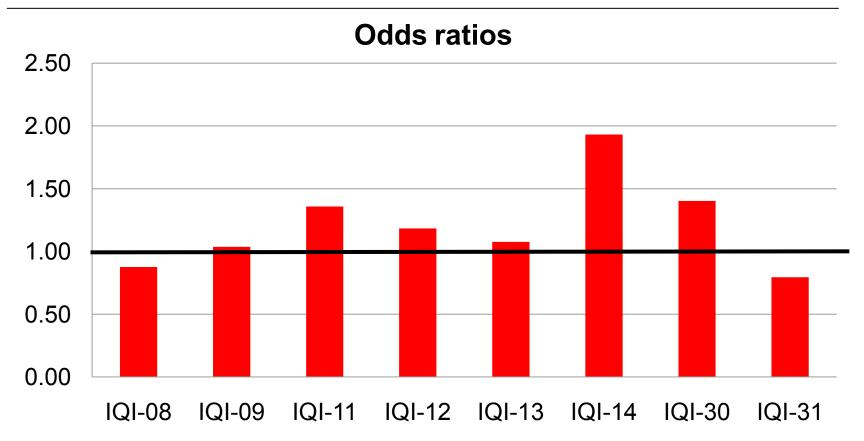
- Hospital discharge data (HCUP, state data)
- 41 acute care hospital closures, 1998-2004
- Quality measures 3 years before closure AHRQ IQI's & PSI's



- Compare to 232 non-closing hospitals in same counties
- Hierarchical logistic regression
 - Patients in hospitals in counties
 - Control for patient risk, service year
- Separate analysis within markets (counties)

Findings I: Logistic regression results

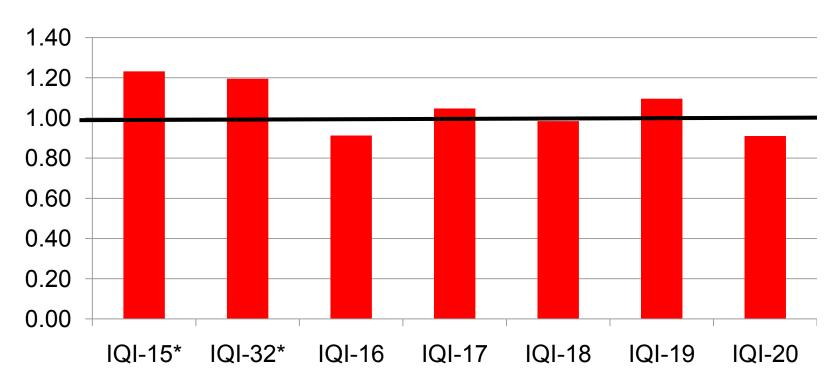
Mortality during inpatient procedures: Closing vs. non-closing hospitals



Note: All p-values are greater than 0.05.

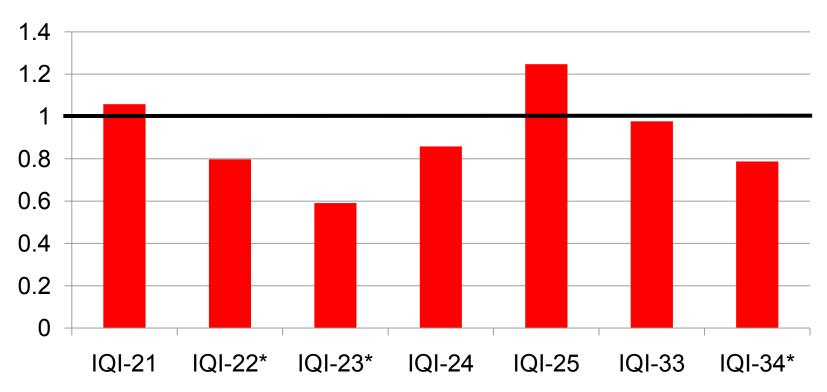
Mortality for inpatient conditions: Closing vs. non-closing hospitals

Odds ratios

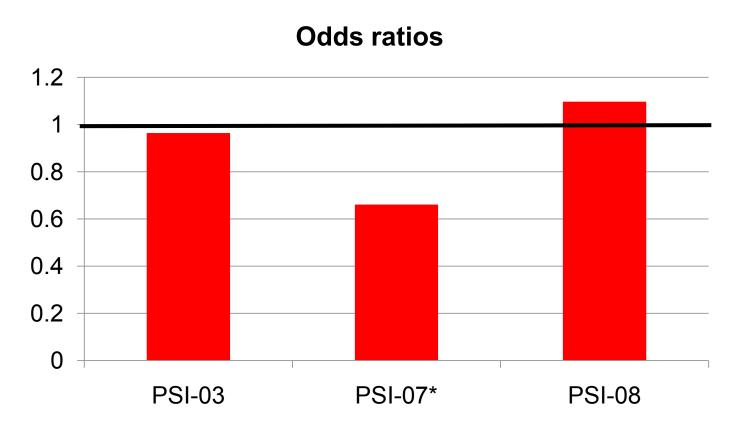


Utilization indicators: Closing vs. non-closing hospitals

Odds ratios

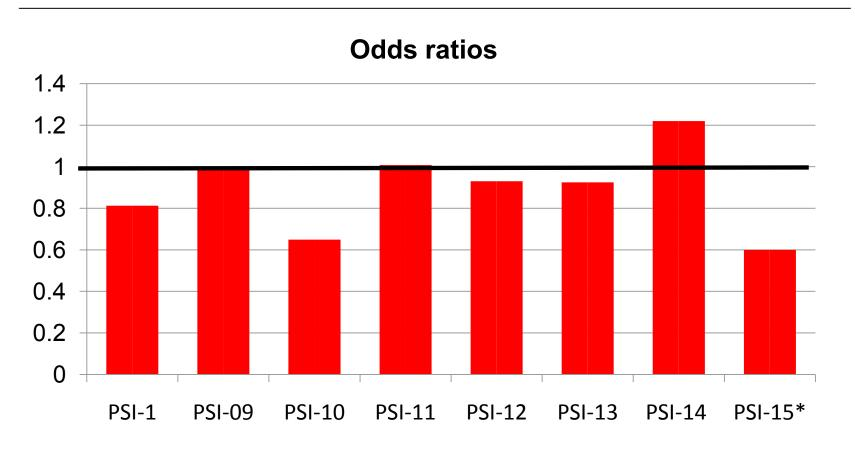


Nursing related PSI's: Closing vs. non-closing hospitals



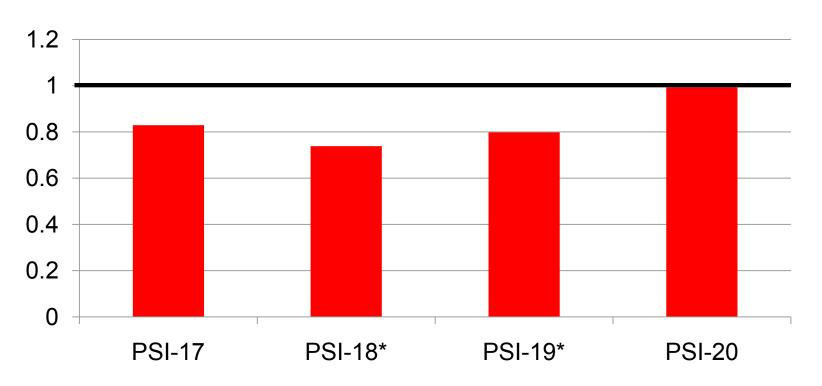


Surgery related PSI's: Closing vs. non-closing hospitals



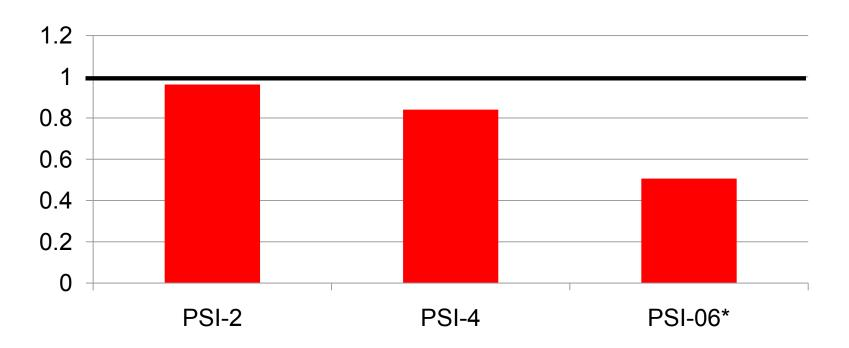
Birth related PSI's: Closing vs. non-closing hospitals





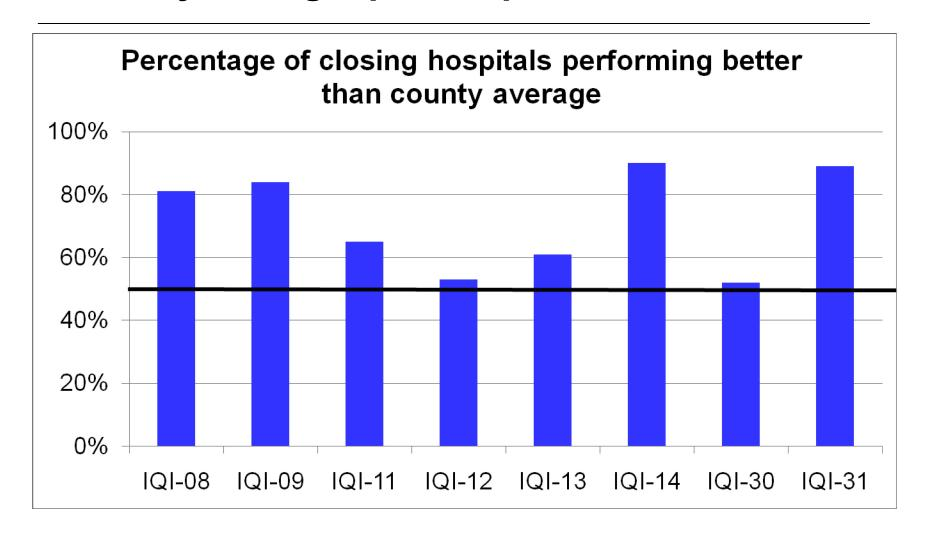
Other PSI's: Closing vs. non-closing hospitals





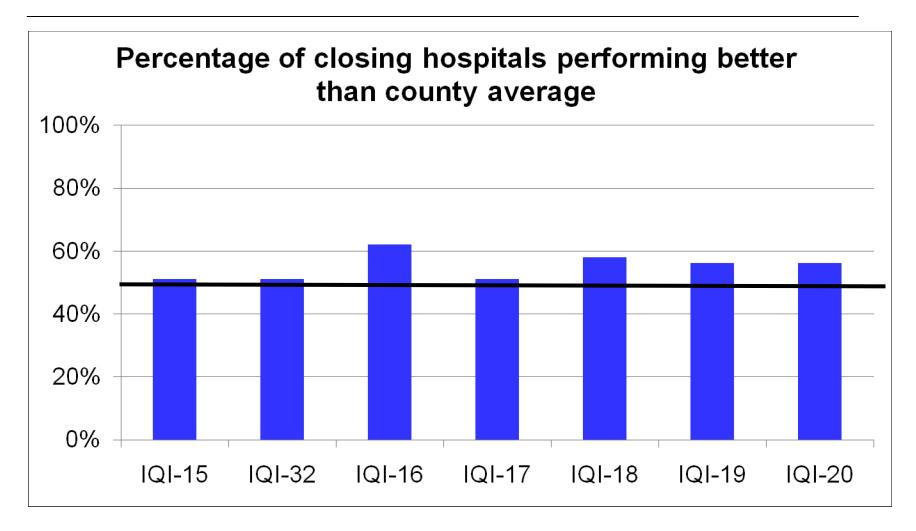
Findings II: Within county comparisons

Mortality during inpatient procedures

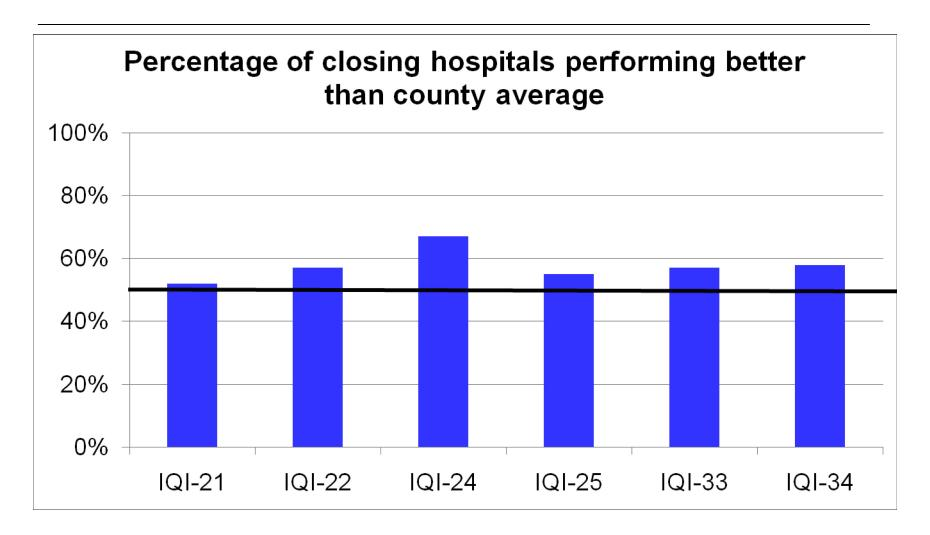




Mortality for inpatient conditions

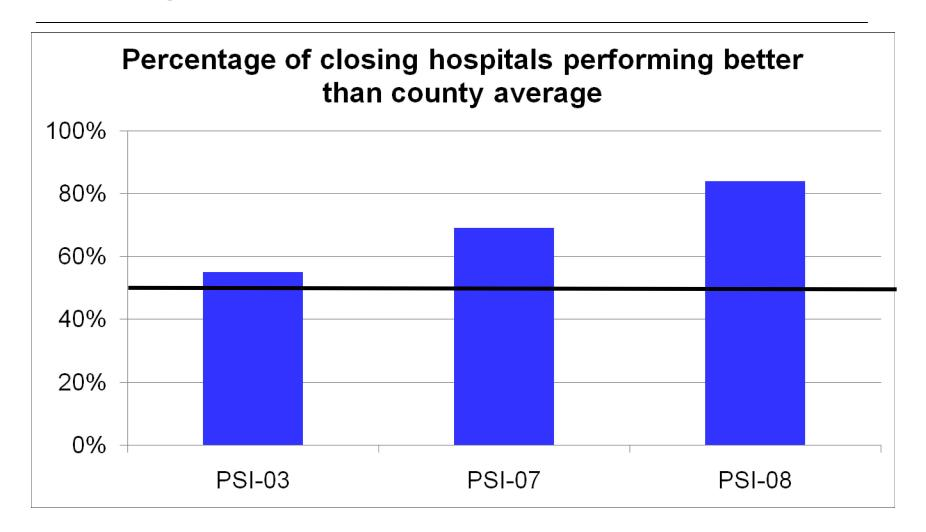


Utilization indicators



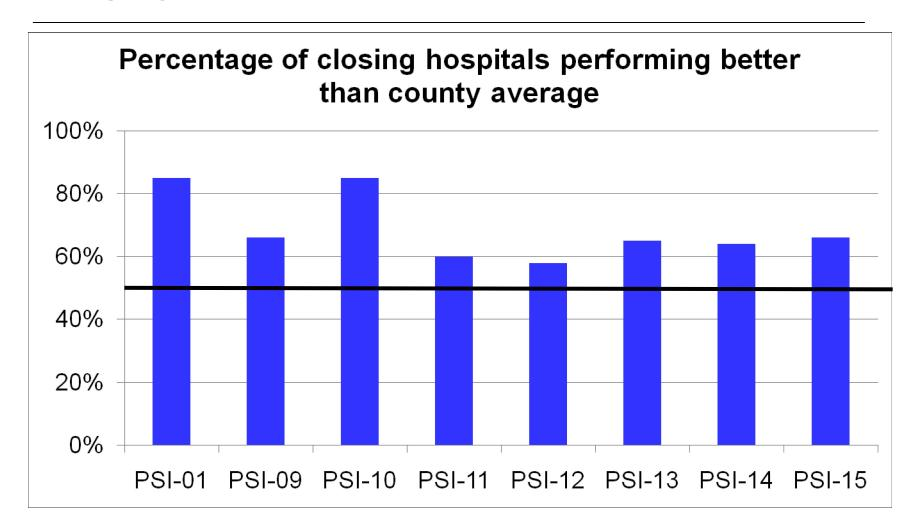


Nursing related PSI's

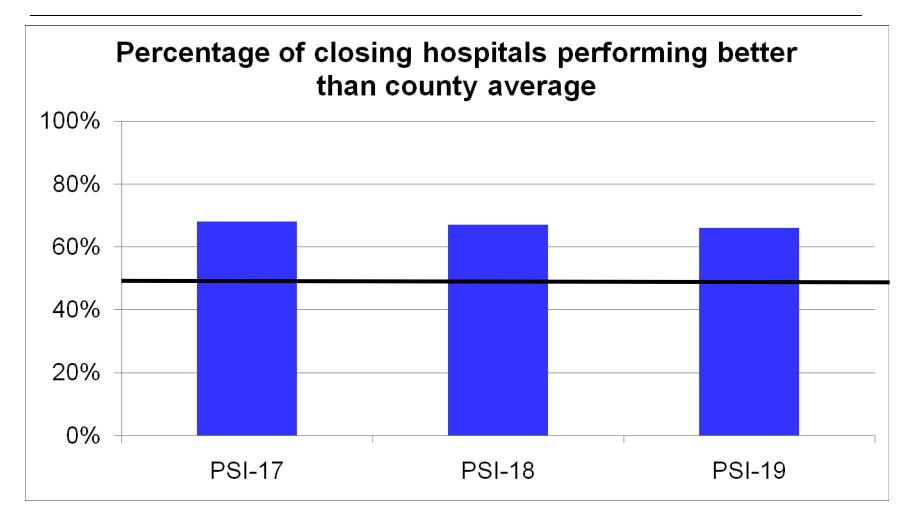




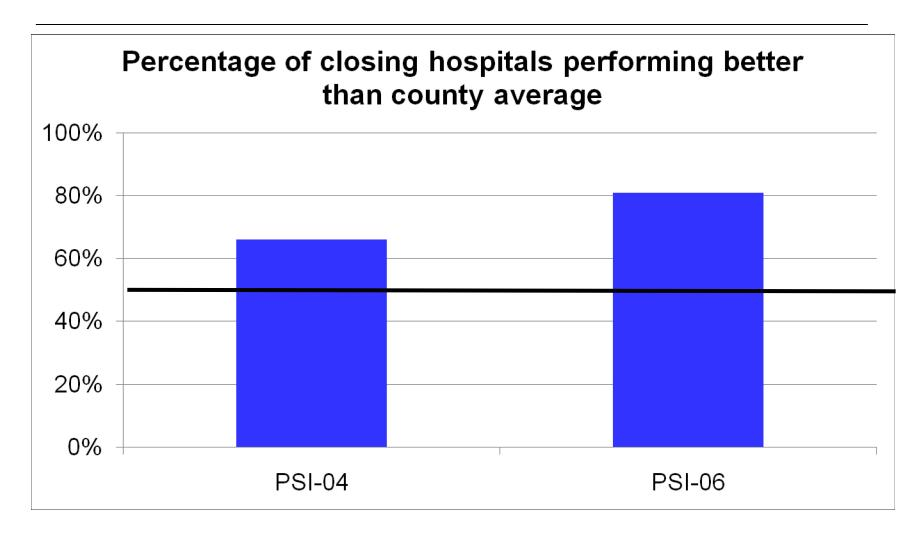
Surgery related PSI's



Birth related PSI's



Other PSI's



Summary & conclusions

- Some "good hospitals" may have closed
 - Quality performance similar to other hospitals
 - Relative performance within county usually better
- Markets do not appear to drive out worst hospitals
- Closing may be linked to other factors
 - Patient casemix
 - Payer mix
 - Access to subsidies (bailout \$\$\$)



Study limitations

- Relies on within hospital quality measures only
 - No measures of post-hospital survival, readmission, etc.
- Some adverse conditions may have been present on admission (POA)
 - POA coding generally not used during study period





Appendix: Inpatient Quality Indicators (IQI's)

Mortality during inpatient procedures
IQI-08: Mortality during esophageal resection
IQI-09: Pancreatic Resection
IQI-11: Abdominal aortic aneurysm repair
IQI-12: Coronary artery bypass graft (CABG)
IQI-13: Craniotomy
IQI-14: Hip replacement
IQI-30: Percutaneous transluminal coronary angioplasty (PTCA)
IQI-31: Carotid endarterectomy
Mortality for inpatient conditions
IQI-15: Acute myocardial infarction (AMI)
IQI-32: AMI without transfers
IQI-16: Congestive heart failure
IQI-17: Acute stroke
IQI-18: Gastrointestinal hemorrhage
IQI-19: Hip fracture
IQI-20: Pneumonia
Utilization indicators
IQI-21: Cesarean section delivery
IQI-22: Vaginal birth after Cesarean (VBAC) section, uncomplicated
IQI-24: Incidental appendectomy
IQI-25: Bi-lateral catheterization
IQI-33: Primary Cesarean Section
IQI-34: VBAC, All



Appendix: Patient Safety Indicators (PSI's)

Nusing related PSI's
PSI-03: Decubitis ulcer
PSI-07: Selected infections due to medical care
PSI-08: Postoperative hip fracture ***
Surgery related PSI's
PSI-01: Complications of anesthesia
PSI-09: Postoperative hemorrhage or hemotoma
PSI-10: Postoperative physiologic and metabolic derangement
PSI-11: Postoperative respiratory failure
PSI-12: Postoperative PE or DVT
PSI-13: Postoperative sepsis
PSI-14: Postoperative wound dehiscense
PSI-15: Accidental puncture or laceration
Birth related PSI's
PSI-17: Birth trauma – Injury to neonate
PSI-18: Obstetric trauma - Vaginal delivery with instrument
PSI-19: Obstetric trauma – Vaginal delivery without instrument
PSI-20: Obstetric trauma - Cesarean delivery
Other PSI's
PSI-02: Death in low mortality DRG's
PSI-04: Failure to rescue
PSI-06: latrogenic pneumothorax

Acknowledgements

- <u>Funding</u>: This project was supported by grant number R03HS016915 from the Agency for Healthcare Research and Quality
- Programming assistance: Xiangjin Shen
- Presentation assistance: Adrian Zareba

